## **MEMORANDUM**

**To:** Paul Kramer, City Manager

From: Julie Hurley, City Planner

Date: September 24, 2018

Re: Code Enforcement Monthly Actions Report –August 2018

The following case load was managed by Code Enforcement staff during the month of July, 2018:

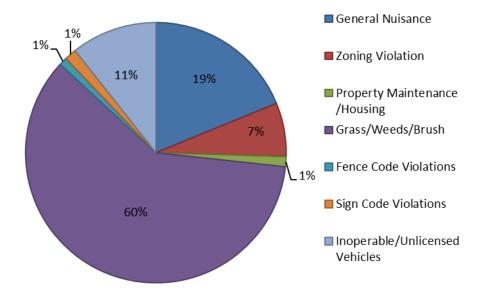
New Cases	404
Site Reinspections	439
Cases Abated	359
Illegal Signs Pulled	44
Filed Court Actions	9
Court Appearances	17
Phone/email/in person communication with violator	199
Vehicles Towed	0
Contractor abatement of grass/weeds/brush	64
Contractor abatement of nuisance	3
Permits issued for temporary signage	3
Permits issued for fences	11
New Cases	387
Sita Painspactions	245
Site Reinspections	345
Cases Abated	265
·	
Cases Abated	265
Cases Abated Illegal Signs Pulled	265 16
Cases Abated Illegal Signs Pulled Filed Court Actions	265 16 8
Cases Abated Illegal Signs Pulled Filed Court Actions Court Appearances	265 16 8 16
Cases Abated Illegal Signs Pulled Filed Court Actions Court Appearances Phone/email/in person communication with violator	265 16 8 16 156
Cases Abated Illegal Signs Pulled Filed Court Actions Court Appearances Phone/email/in person communication with violator Vehicles Towed	265 16 8 16 156
Cases Abated Illegal Signs Pulled Filed Court Actions Court Appearances Phone/email/in person communication with violator Vehicles Towed Contractor abatement of grass/weeds/brush	265 16 8 16 156 3 42

Of the 404 new cases created by staff, the breakdown by type is as follows:

General Nuisance	76
Zoning Violation	27
Property Maintenance	5
Grass/Weeds/Brush	243
Fence Code Violations	4
Sign Code Violations	6

Total new cases year to date 2018: 2,767

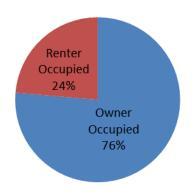
Total new cases year to date 2017: 3,020



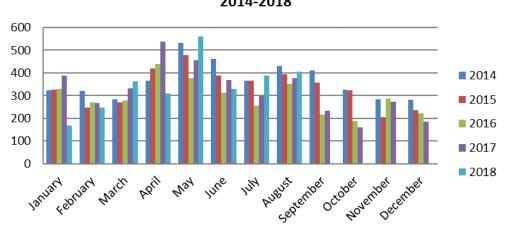
## Violations by Occupancy Type City-Wide

## Violations by Occupancy Type Northeast Leavenworth





## New Violations by Month 2014-2018



\*Down one Code Enforcement Officer September/October 2016

\*Down one Code Enforcement Officer September/October 2017